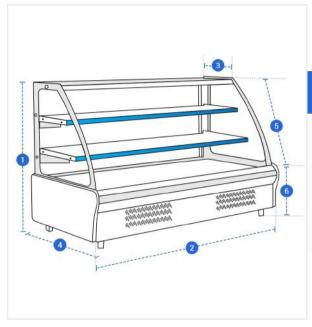


How to Measure Custom Concession Display Cover - Design 1

Measurement Instruction

- Give exact measurement from edge to edge.
- ✓ We add 1" to 2" leeway on the given width/depth for easy pull-in and pull-out.
- The height dimensions will remain same as provided by you.



Measurement (Inches)

- 1. Back Height
- 2. Width

- 3. Upper Depth
- 4. Bottom Depth

- 5. Slant Height
- 6. Front Height

1. Back Height:

Back Height of the **Custom Concession Display**



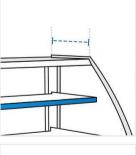


2. Width:

Width of the **Custom Concession Display**

3. Upper Depth:

Upper Depth of the Custom Concession Display





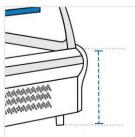
4. Bottom Depth:

Bottom Depth of the Custom Concession Display

5. Slant Height:

Slant Height of the **Custom Concession Display**





6. Front Height:

Front Height of the **Custom Concession Display**

We encourage you to upload the image of the article you need the cover for - this helps our team ensure covers are designed keeping your requirements in mind.