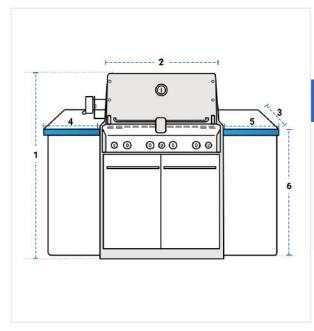


How to Measure Grill Cover for Weber Summit S-460 Built-In Gas Grill

Measurement Instruction

- Give exact measurement from edge to edge.
- ✓ We add 1" to 2" leeway on the given width/depth for easy pull-in and pull-out.
- The height dimensions will remain same as provided by you.



Measurement (Inches)

- 1. Height
- 2. Width
- 4. Left Shelf

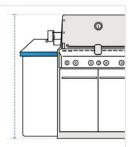
- 3. Depth
- Width 6. Shelf to

Ground

- 5. Right Shelf Width

1. Height:

Height of the Grill Cover for Weber Summit S-460 Built-In Gas Grill



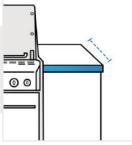


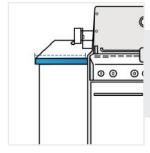
2. Width:

Width of the Grill Cover for Weber Summit S-460 Built-In Gas Grill

3. Depth:

Depth of the Grill Cover for Weber Summit S-460 Built-In Gas Grill



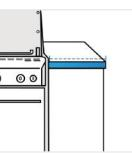


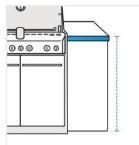
4. Left Shelf Width:

Left Shelf Width of the Grill Cover for Weber Summit S-460 Built-In Gas Grill

5. Right Shelf Width:

Right Shelf Width of the Grill Cover for Weber Summit S-460 Built-In Gas Grill





6. Shelf to Ground:

Shelf to Ground of the Grill Cover for Weber Summit S-460 Built-In Gas Grill

We encourage you to upload the image of the article you need the cover for - this helps our team ensure covers are designed keeping your requirements in mind.