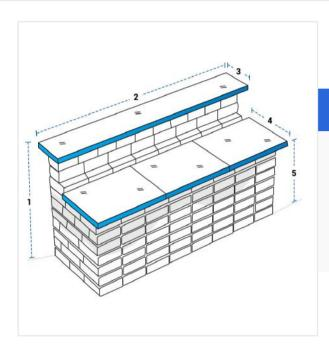


# **How to Measure Outdoor Bar Island Covers - Design 6**

# **Measurement Instruction**

- ✓ Give exact measurement from edge to edge.
- $\checkmark\,$  We add 1" to 2" leeway on the given width/depth for easy pull-in and pull-out.
- The height dimensions will remain same as provided by you.



# **Measurement (Inches)**

1. Back Height

2. Width

3. Upper Depth

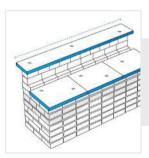
4. Middle Depth

5. Front Height

# 1. Back Height:

Back Height of the Outdoor Bar Island





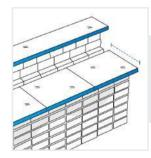
## 2. Width:

Width of the Outdoor Bar Island

### 3. Upper Depth:

Upper Depth of the Outdoor Bar Island





### 4. Middle Depth:

Middle Depth of the Outdoor Bar Island

# 5. Front Height:

Front height of the Outdoor Bar Island

