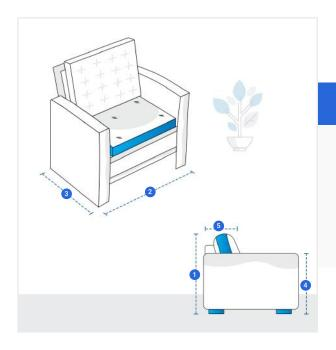


# **How to Measure Chair Cover - Design 14**

### **Measurement Instruction**

- ✓ Give exact measurement from edge to edge.
- ✓ We add 1" to 2" leeway on the given width/depth for easy pull-in and pull-out.
- The height dimensions will remain same as provided by you.



# **Measurement (Inches)**

1. Height

2. Width

3. Depth

4. Front Height

5. Cushion Depth



# 1. Height:

Height of the Chair



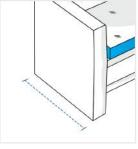


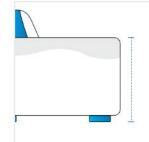
#### 2. Width:

Width of the Chair

# 3. Depth:

Depth of the Chair





#### 4. Front Height:

Front Height - Ground to Arm (Or ground to seat if no arm)

## 5. Cushion Depth:

Cushion Depth - From Front leg to back rest - (refer image)



We encourage you to upload the image of the article you need the cover for - this helps our team ensure covers are designed keeping your requirements in mind.