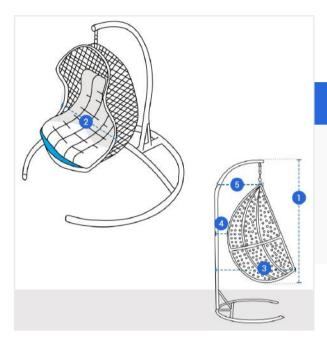


How to Measure Hanging Chair Cover - Design 3

Measurement Instruction

- Give exact measurement from edge to edge.
- ✓ We add 1" to 2" leeway on the given width/depth for easy pull-in and pull-out.
- ✓ The height dimensions will remain same as provided by you.



Measurement (Inches)

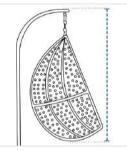
- 1. Height FromTop Rod To Chair End
- 3. Bottom Depth
- 5. Upper Depth Include Back Pole

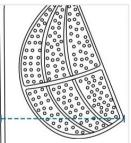
Include Back Pole

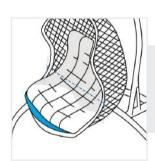
- 2. Width Of The Chair
- 4. Middle Depth Include Back Pole

1. Height FromTop Rod To **Chair End:**

Height From Top Rod To Chair End of the Hanging Chair

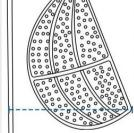


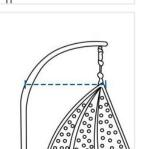






3. Bottom Depth Include Back Pole: Bottom Depth Include Back Pole of the Hanging Chair





4. Middle Depth Include Back Pole:

Middle Depth Include Back Pole of the Hanging Chair

5. Upper Depth Include Back Pole:

Upper Depth Include Back Pole of the Hanging Chair

We encourage you to upload the image of the article you need the cover for - this helps our team ensure covers are designed keeping your requirements in mind.