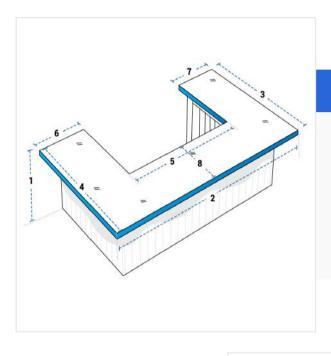


How to Measure Outdoor Bar Island Covers - Design 1

Measurement Instruction

- Give exact measurement from edge to edge.
- The height dimensions will remain same as provided by you.
- ✓ We add 1" to 2" leeway on the given width/depth for easy pull-in and pull-out.



Measurement (Inches)

1. Height

3. Upper Depth

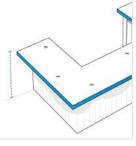
5. Inside Width

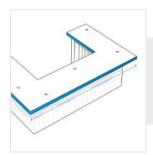
7. Right Arm Width

- 2. Outer Side Width
- 4. Lower Depth
- 6. Left Arm Width
- 8. Middle Depth

1. Height:

Height of the Outdoor Bar Island



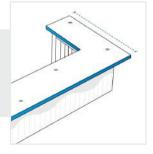


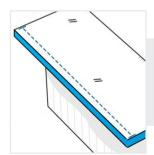
2. Outer Side Width:

Outer Side Width (Front side) of the Outdoor Bar Island

3. Upper Depth:

Upper Depth of the Outdoor Bar Island





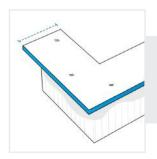
4. Lower Depth:

Lower Depth of the Outdoor Bar Island

5. Inside Width:

Inside Width of the Outdoor Bar Island





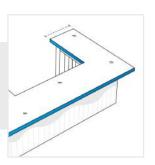
6. Left Arm Width:

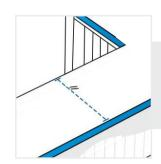
Left Arm Width of the Outdoor Bar Island



7. Right Arm Width:

Right Arm Width of the Outdoor Bar Island





8. Middle Depth:

Middle Depth of the Outdoor Bar Island

We encourage you to upload the image of the article you need the cover for - this helps our team ensure covers are designed keeping your requirements in mind.