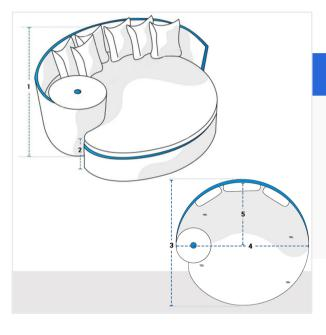


How to Measure Outdoor Daybed Covers - Design 10

Measurement Instruction

- Give exact measurement from edge to edge.
- The height dimensions will remain same as provided by you.
- ✓ We add 1" to 2" leeway on the given width/depth for easy pull-in and pull-out.



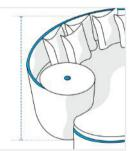
Measurement (Inches)

- 1. Back Height
- 2. Front Height

- 3. Total Depth
- 4. Total Width
- 5. Depth from back to armrest

1. Back Height:

Back Height of the Outdoor Daybed



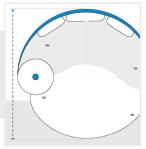


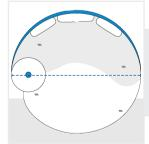
2. Front Height:

Front Height of the Outdoor Daybed

3. Total Depth:

Total Depth of the Outdoor Daybed



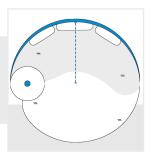


4. Total Width

Total Width of the Outdoor Daybed

5. Depth From Back to Armrest: Depth From back to armrest of the

Outdoor Daybed



We encourage you to upload the image of the article you need the cover for - this helps our team ensure covers are designed keeping your requirements in mind.